


COFFEE BOARD: BENGALURU

Daily Coffee Market Report Wednesday December 15, 2021

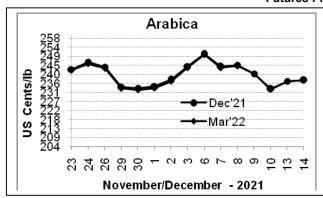
Dan's Conco market Report Hounesday December 10, 2021								
Futures Prices 14.12.2021								
ICE (New York)- Arabica	Price	LIFFE(London) – Robusta Price					
Month US cents / Ib		Rs/Kg	Month	US \$ / tonne and cents / lb in brackets	Rs/Kg			
Dec - 2021	237.15	397.66	Jan - 2022	2406 (109.13)	183.00			
Mar – 2022	237.15	397.66	Mar - 2022	2297 (104.19)	174.71			
May – 2022	237.10	397.58	May - 2022	2259 (102.47)	171.82			

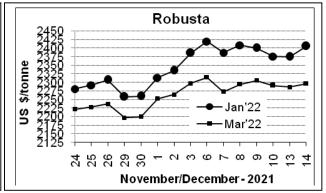
ICO Group Indicator price on 10.12.2021 and previous price in brackets

Other Mil	d Arabica	Robusta			
US Cents/lb	Rs/Kg	US Cents/lb	Rs/Kg		
266.26 (273.71) 445.65 (456.07)		111.62 (112.54)	186.82 (187.52)		



Futures Price Trend





Market Analysis

ICE Coffee prices on Tuesday posted moderate gains on concern about smaller coffee supplies. ICE March Arabica coffee closed up 0.45 cents/lb or 0.19% at 237.15 cents/lb. Jan Robusta coffee closed up \$31 or 1.31% at \$2,297 a tonne.

Differentials:	Ar. Plant. A	Ar.Chy.AB	Rob.Pmt.AB	Rob.Chy.AB	
	NY +5 to +8	NY -60 to -70	LIFFE +100 to +150	LIFFE -25 to -50	

ICTA Auction Prices Rs/Kg as on 09.12.2021

Grade	MNEB	AA	PB	Α	AB	В	С	BBB	AAA
New Season 2020-202									
Arabica Plantation			360.00	36400		345.00	305.30	190.00	
Arabica Cherry					272.00				
	RKR	Α	PB	AA	AB	В	С	BBB	AAA
Robusta Parchment									
Robusta Cherry		158.00	153.50	166.90	155.00		151.00	144.00	

Raw Coffee Price (Karnataka) as on 13.12.2021 in Rs/50 Kg (New Crop)

Ar.Pmt	Ar.Chy	Rob.Pmt	Rob.Chy		
14550 - 15050	6300 - 6750	6100 - 6300	3600 - 3850		

	Export update: From 1st January 2021 to 14th December 2021 (in metric tonnes)								
	INDIAN COFFEE	Ar.Pmt	Ar.Chy	Rob.Pmt	Rob.Chy	Roasted seeds	R&G	Instant	Total
1	Provisional exports (Indian coffee)	37116	11839	27873	183401	83	249	27922	288484
2	Provisional exports corresponding period last year	29556	11364	28211	133819	56	243	14509	217758
3	Provisional re-exports	0	3	0	0	0	2	87079	87084
4	Provisional re-exports corresponding period last year	5	0	0	0	0	2	79164	79171
5	Total provisional exports (1+3)	37116	11842	27873	183401	83	251	115001	375568
6	Total provisional exports corresponding period last year (2+4)	29561	11364	28211	133819	56	245	93673	296929

Disclaimer: The Board neither guarantees the accuracy of the information nor accept any liability whatsoever for any direct or consequential loss arising from the use of this report