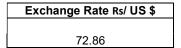
## COFFEE BOARD: BENGALURU

Daily Coffee Market Report Wednesday February 10, 2021

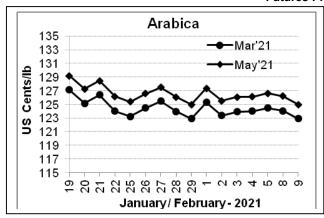
Futures Prices 09.02.2021									
ICE (	New York)- Arabica	Price	LIFFE(London) – Robusta Price						
Month US cents / Ib		Rs/ <b>K</b> g	Month	US \$ / tonne in br	Rs/Kg				
Mar - 2021	122.95	197.49	Mar – 2021	1342	(60.87)	97.78			
May - 2021	125.00	200.79	May - 2021	1365	(61.92)	99.45			
July - 2021	126.95	203.92	July – 2021	1380	(62.60)	100.55			

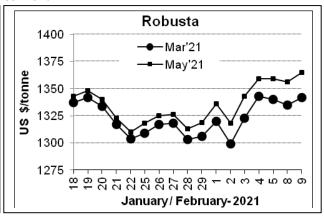
ICO Group Indicator price on 08.02.2021 and previous price in brackets

Other Mil	d Arabica	Robusta				
US Cents/lb	Rs/ <b>K</b> g	US Cents/lb	Rs/ <b>K</b> g			
163.04 (163.67)	261.89 (263.05)	72.05 (72.30)	115.73 (116.20)			



## **Futures Price Trend**





## **Market Analysis**

ICE Coffee prices on Tuesday settled mixed lower Tuesday on signs of ample rain in Brazil and on weakness in the Brazilian real. ICE March Arabica coffee closed down 1.15 cents/lb or 0.93% at 122.95 cents/lb. March Robusta coffee closed up at \$7 or 0.52% at \$1,342 a tonne.

Differentials	Ar. Plant. A	Ar.Chy.AB	Rob.Pmt.AB	Rob.Chy.AB
Differentials:	NY +45 to +48	NY -20 to -25	LIFFE +650 to +700	LIFFE +350 to +375

ICTA Auction Prices Rs/Kg as on 04.02.2021

Grade	MNEB	AA	PB	Α	AB	В	С	BBB
New Season 2020-2021								
Arabica Plantation	291.60	283.00	243.00	272.50		233.00	195.50	
Arabica Cherry					154.00			
	RKR	Α	PB	AA	AB	В	С	BBB
Robusta Parchment								
Robusta Cherry								

Raw Coffee Price (Karnataka) as on 09.02.2021 in Rs/50 Kg (New Crop)

Ar.Pmt	Ar.Chy	Rob.Pmt	Rob.Chy		
10050 - 10300	3850 - 4100	5250 - 5500	2925 - 3200		

	<b>Export update:</b> From 1 <sup>st</sup> January 2021 to 09 <sup>th</sup> February 2021 (in metric tonnes)								
	INDIAN COFFEE	Ar.Pmt	Ar.Chy	Rob.Pmt	Rob.Chy	Roasted seeds	R & G	Instant	Total
1	Provisional exports (Indian coffee)	5059	1853	1039	9950	3	26	5835	23766
2	Provisional exports corresponding period last year	3539	1558	777	10365	6	11	1477	17732
3	Provisional re-exports	0	0	0	0	0	0	6486	6486
4	Provisional re-exports corresponding period last year	5	0	0	0	0	0	10556	10561
5	Total provisional exports (1+3)	5059	1853	1039	9950	3	26	12322	30252
6	Total provisional exports corresponding period last year (2+4)	3544	1558	777	10365	6	11	12032	28293

Disclaimer: The Board neither guarantees the accuracy of the information nor accept any liability whatsoever for any direct or consequential loss arising from the use of this report