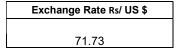
COFFEE BOARD: BENGALURU

Daily Coffee Market Report, Tuesday, August 27, 2019

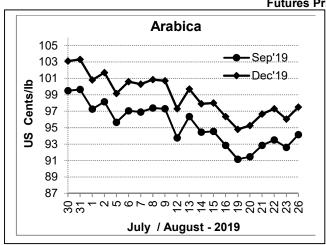
Futures Prices 26.08.2019									
ICE (New York)- Arabica Price			LIFFE(London) – Robusta Price						
Month US cents / Ib		Rs/kg	Month	US \$ / tonne and cents / lb in brackets (10 MT contract)	Rs/kg				
Sep – 2019	94.15	148.89	Sep – 2019						
Dec - 2019	97.50	154.18	Nov – 2019	Holiday					
Mar – 2020	101.10	159.88	Jan – 2020						

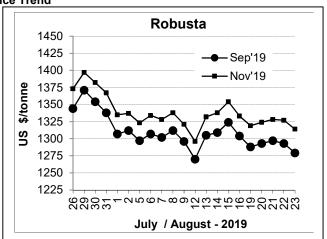
ICO Group Indicator price on 22.08.2019 and previous price in brackets

Other Mil		Rob	ousta	
US Cents/lb Rs/kg		US C	ents/lb	Rs/kg
126.13 (125.62)	199.46 (198.15)	70.99	(71.08)	112.26 (112.12)









Market Analysis

ICE Arabica coffee futures climbed on Monday to their highest level in over a week, bolstered by expectations of reduced output from Brazil and Central America, though a weak Brazilian currency capped gains. ICE December arabica settled up 1.45 cents, or 1.5%, at 97.50 cents per lb. *LIFFE robusta coffee futures market was closed on Monday 26th August 2019 on account of UK Holiday.*

Differentials:	Ar. Plant. A	Ar.Chy.AB	Rob.Pmt.AB	Rob.Chy.AB				
	NY +40 to +45	NY -12 to -15	LIFFE +1200 to +1300	LIFFE +650 to +700				
ICTA Auction Prices Rs/Kg as on 22.08.2019								

	10 17 Addition 1 11000 No./Ng do on 22:00:20 10									
Grade	MNEB	AA	PB	Α	AB	В	С	BBB		
Arabica Plantation	251.00	248.50	170.00	233.00		167.80	155.00	133.00		
Arabica Cherry		168.00	130.50		141.00			111.00		
	RKR	Α	PB	AA	AB	В	С	BBB		
Robusta Parchment								126.50		
Robusta Cherry			137.00	156.00	140.76		138.00	120.06		

Raw Coffee Price (Karnataka) as on 26.08.2019 in Rs/50 kg (New Crop)

Ar.Pmt		Ar.Chy	Rob.Pmt	Rob.Chy		
	7900 - 7800	3600 - 3700	7450 - 7500	3450 - 3500		

Ε	xport update: From 1st January	2019 to 2	26 th Augu	st 2019 (in	metric tor	nnes)			
	INDIAN COFFEE	Ar.Pmt	Ar.Chy	Rob.Pmt	Rob.Chy	Roasted seeds	R&G	Instant	Total
1	Provisional exports (Indian coffee)	30578	8194	28705	119019	47	129	14071	200743
2	Provisional exports corresponding period last year	33020	9720	19892	114919	49	174	18174	195949
3	Provisional re-exports	7	0	0	0	0	0	59421	59428
4	Provisional re-exports corresponding period last year	0	0	0	0	0	0	60145	60145
5	Total provisional exports (1+3)	30585	8194	28705	119019	47	130	73492	260171
6	Total provisional exports corresponding period last year (2+4)	33020	9720	19892	114919	49	174	78319	256094

Disclaimer: The Board neither guarantees the accuracy of the information nor accept any liability whatsoever for any direct or consequential loss arising from the use of this report