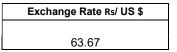
COFFEE BOARD: BENGALURU

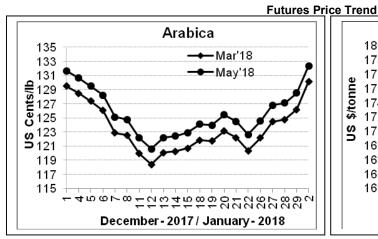
Daily Coffee Market Report Wednesday January 03, 2018

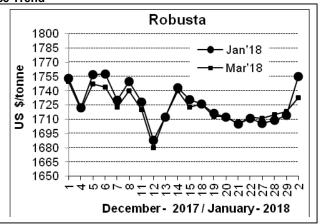
Daily Conco market Report Trouncouldy Canada y Co, 2010									
Futures Prices 02.01.2018									
ICE (Nev	w York)- Arabica- US (cents / lb	LIFFE(London) – Robusta -US \$ / tonne and cents / lb brackets (10 MT contract)						
Month Price		Prev. Price	Month	Price	Prev. Price				
Mar – 2018	130.20 126.20		Jan – 2018	1755 (79.61)	1714 (77.75)				
May – 2018	132.40	128.55	Mar – 2018	1733 (78.61)	1718 (77.93)				
July – 2018	134.70	130.95	May – 2018	1740 (78.93)	1727 (78.34)				

ICO Group Indicator price on 29.12.2017 and previous price in brackets

Other Mil	d Arabica	Robusta				
US Cents/lb Rs/kg		US Cents/lb	Rs/kg			
140.37 (139.15)	197.03 (195.32)	87.64 (87.17)	123.02 (122.36)			







Market Analysis

Arabica coffee futures in New York ended the final trading session of the year on Friday with slight gains, which however could not prevent prices from ending the year down 7.9%. ICE March arabica coffee futures settled up 4.00 cents at \$1.302 per lb. Robusta futures in London also posted small gains in an abbreviated trading session. January robusta coffee futures settled up \$41 at \$1,755 a tonne.

	Ar. Plant. A	Ar.Chy.AB	Rob.Pmt.AB	Rob.Chy.AB	
Differentials:	NY +15 to +18	NY -20 to -25	LIFFE +550 to +600	LIFFE +100 to +140	

ICTA Auction Prices Rs/Kg as on 21.12.2017

Grade	MNEB	AA	PB	Α	AB	В	С	BBB
Arabica Plantation		212.00	158.00	201.00		160.50	139.00	
Arabica Cherry								
	RKR	Α	PB	AA	AB	В	С	BBB
Robusta Parchment	146.00			148.00				
Robusta Cherry		130.00	120.50	130.00	116.00			

Raw Coffee Price (Karnataka) as on 03.01.2018 in Rs/50 kg (* New Crop)

Γ	Ar.Pmt *	Ar.Chy *	Rob.Pmt	Rob.Chy		
	7300 - 7500	3800 - 4000	5500 - 5700	2900 - 2975		

Е	Export update: From 1 st January 2017 to 29 th December 2017 (in metric tonnes)								
	INDIAN COFFEE	Ar.Pmt	Ar.Chy	Rob.Pmt	Rob.Chy	Roasted seeds	R&G	Instant	Total
1	Provisional exports (Indian coffee)	34539	13460	31469	192235	56	271	50454	322484
2	Provisional exports corresponding period last year	38379	13102	28654	172664	62	229	25284	278374
3	Provisional re-exports	0	14	40	0	0	0	65225	65278
4	Provisional re-exports corresponding period last year	0	0	0	0	1	157	79176	79334
5	Total provisional exports (1+3)	34539	13474	31509	192235	56	271	115678	387762
6	Total provisional exports corresponding period last year (2+4)	38379	13102	28654	172664	63	387	104460	357708

Disclaimer: The Board neither guarantees the accuracy of the information nor accept any liability whatsoever for any direct or consequential loss arising from the use of this report