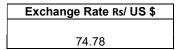
COFFEE BOARD: BENGALURU

Daily Coffee Market Report Thursday July 08, 2021

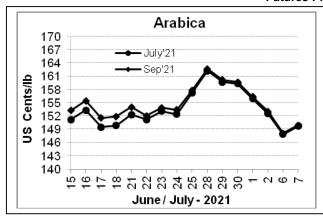
	-	Futures	Prices 07.07.2021					
ICE (New York)- Arabica	Price	LIFFE(London) – Robusta Price					
Month	US cents / Ib	Rs/Kg	Month	US \$ / tonne in bra	Rs/Kg			
July – 2021	149.75	246.88	July – 2021	1720	78.02	128.62		
Sep – 2021	149.95	247.21	Sep – 2021	1702	77.20	127.28		
Dec – 2021	152.95	252.16	Nov – 2021	1694	76.84	126.68		

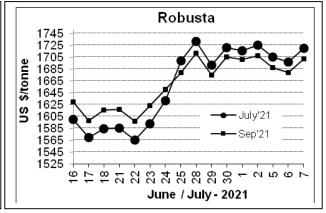
ICO Group Indicator price on 06.07.2021 and previous price in brackets

Other Mild Arabica				F	Robusta	
US Cents/lb		Rs/ Kg	U	S Cents/lb	Rs/ K g	
185.26 (188.	56)	305.42 (310.28)	87	.78 (87.77)	144.72 (144.43))



Futures Price Trend





Market Analysis

ICE Coffee prices on Wednesday rebounded moderately higher after Tuesday's sharp decline in NY arabica coffee to a new 1-½ month low. Coffee prices have fallen in the past several sessions as Brazil frost conditions abated that pushed prices higher in the middle of last week. ICE Sep Arabica coffee closed up 1.85 cents/lb or 1.25% at 149.95 cents/lb. Sep Robusta coffee closed up at \$23 or 1.37% at \$1,702 a tonne.

Differentials:	Ar. Plant. A	Ar.Chy.AB	Rob.Pmt.AB	Rob.Chy.AB
	NY +25 to +30	NY -25 to -30	LIFFE +350 to +400	LIFFE +175 to +200

ICTA Auction Prices Rs/Kg as on 01.07.2021

IOTA Auction i fices king as on of									
Grade	MNEB	AA	PB	Α	AB	В	С	BBB	
New Season 2020-2021									
Arabica Plantation	325.00	315.00	300.00	295.50		282.00	265.00	150.00	
Arabica Cherry		218.00	176.00	215.50	186.00		155.00	130.00	
	RKR	Α	PB	AA	AB	В	С	BBB	
Robusta Parchment	158.00			160.00			134.00	120.00	
Robusta Cherry			140.00	148.00	142.00			130.00	

Raw Coffee Price (Karnataka) as on 07.07.2021 in Rs/50 Kg (New Crop)

Ar.Pmt	Ar.Chy	Rob.Pmt	Rob.Chy	
10800 - 11000	4250 - 4600	5400 - 5700	3200 - 3300	

	Export update: From 1st January 2021 to 07th July 2021 (in metric tonnes)								
	INDIAN COFFEE	Ar.Pmt	Ar.Chy	Rob.Pmt	Rob.Chy	Roasted seeds	R&G	Instant	Total
1	Provisional exports (Indian coffee)	28269	8024	14869	87022	31	133	13078	151426
2	Provisional exports corresponding period last year	22816	8117	18296	82171	27	101	6497	138025
3	Provisional re-exports	0	1	0	0	0	1	48112	48115
4	Provisional re-exports corresponding period last year	5	0	0	0	0	0	43592	43597
5	Total provisional exports (1+3)	28269	8026	14869	87022	31	134	61191	199541
6	Total provisional exports corresponding period last year (2+4)	22821	8117	18296	82171	27	101	50089	181622

Disclaimer: The Board neither guarantees the accuracy of the information nor accept any liability whatsoever for any direct or consequential loss arising from the use of this report