
COFFEE BOARD: BENGALURU Daily Coffee Market Report Wednesday January 05, 2022

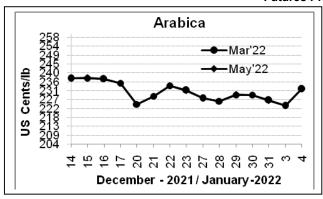
Futures Prices 04.01.2022									
ICE (New York)- Arabica P	LIF	LIFFE(London) – Robusta Price						
Month	US cents / Ib Rs/Kg Month US \$ / tonne and cents / Ib in brackets			Rs/Kg					
Mar – 2022	231.75	380.74	Jan - 2022	2467	(111.90)	183.84			
May – 2022	231.80	380.82	Mar - 2022	2349	(106.55)	175.05			
July – 2022	231.20	379.83	May - 2022	2293	(104.01)	170.87			

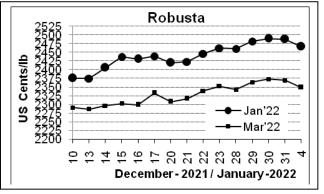
ICO Group Indicator price on 03.01.2022 and previous price in brackets

Other Mile	d Arabica	Robusta				
US Cents/lb	Rs/Kg	US Cents/lb	Rs/Kg			
255.90 (259.60)	420.41 (426.84)	114.82 (114.94)	188.64 (188.98)			



Futures Price Trend





Market Analysis

ICE Coffee prices on Tuesday settled mixed with arabica at a 3-week high on smaller Brazil coffee exports and robusta at a 2-week low. ICE March Arabica coffee closed up 8.45 cents/lb or 3.78% at 231.75 cents/lb. Mar Robusta coffee closed down \$21 or 0.89% at \$2,349 a tonne.

Differentiale	Ar. Plant. A	Ar.Chy.AB	Rob.Pmt.AB	Rob.Chy.AB
Differentials:	NY +15 to +20	NY -50 to -55	LIFFE +100 to +150	LIFFE -75 to -125

ICTA Auction Prices Rs/Kg as on 22.12.2021

Grade	MNEB	AA	PB	Α	AB	В	С	BBB	AAA
New Season 2020-2021									
Arabica Plantation									
Arabica Cherry							174.00	170.00	
	RKR	Α	PB	AA	AB	В	С	BBB	AAA
Robusta Parchment									
Robusta Cherry		160.00	155.00	170.00	156.00		152.00	151.06	173.00

Raw Coffee Price (Karnataka) as on 03.01.2022 in Rs/50 Kg (New Crop)

Ar.Pmt	Ar.Chy	Rob.Pmt	Rob.Chy		
15150 - 15250	6750 - 6850	6800 - 7000	3800 - 3850		

	Export update: From 1st January 2021 to 31st December 2021 (in metric tonnes)								
	INDIAN COFFEE	Ar.Pmt	Ar.Chy	Rob.Pmt	Rob.Chy	Roasted seeds	R&G	Instant	Total
1	Provisional exports (Indian coffee)	37929	12524	29375	194558	91	276	29901	304655
2	Provisional exports corresponding period last year	30476	11798	28572	135883	62	253	16878	223921
3	Provisional re-exports	0	3	0	0	0	3	93185	93191
4	Provisional re-exports corresponding period last year	5	0	0	0	0	2	82459	82467
5	Total provisional exports (1+3)	37929	12526	29375	194558	91	279	123087	397846
6	Total provisional exports corresponding period last year (2+4)	30481	11798	28572	135883	62	255	99337	306388