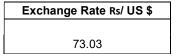
## **COFFEE BOARD: BENGALURU**

Daily Coffee Market Report Tuesday January 05, 2021

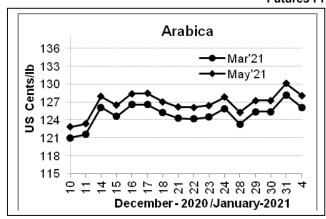
Futures Prices 04.01.2021								
ICE (	New York)- Arabica	Price	LIFFE(London) - Robusta Price					
Month US cents / Ib		Rs/Kg	Month	US \$ / tonne in bra	Rs/ <b>K</b> g			
Mar - 2021	ar - 2021 126.15		Jan – 2021	1360	(61.69)	99.32		
May - 2021	128.10	206.25	Mar – 2021	1372	(62.23)	100.20		
July - 2021	129.80	208.98	Mav – 2021	1382	(62.69)	100.93		

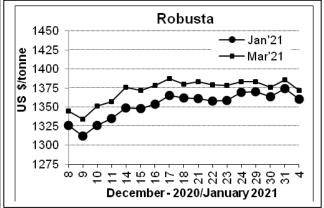
ICO Group Indicator price on 31.12.2020 and previous price in brackets

Other Mild Arabica			Robusta			
US Cents/lb Rs/Kg			S Cents/lb	Rs/Kg		
163.51 (159.39) 263.26 (259.61)		72	.86 (72.31)	117.31 (117.78)		



## **Futures Price Trend**





## **Market Analysis**

ICE NY coffee prices on Monday initially edged to a new 3-1/2 month high on early weakness in the dollar, but then turned lower as market concern grew about a post-holiday pandemic surge. ICE March Arabica coffee closed 2.10 cents/lb or 1.64% at 126.15 cents/lb. March Robusta coffee closed at 14 cents/lb or 1.01% at \$1,360 a tonne.

Differentials:	Ar. Plant. A	Ar.Chy.AB	Rob.Pmt.AB	Rob.Chy.AB
	NY +50 to +52	NY -20 to -25	LIFFE +700 to +750	LIFFE +375 to +400

ICTA Auction Prices Rs/Kg as on 17.12.2020

Grade	MNEB	AA	PB	Α	AB	В	С	BBB
New Season 2019-2020								
Arabica Plantation							190.00	
Arabica Cherry						138.96	135.00	
	RKR	Α	PB	AA	AB	В	С	BBB
Robusta Parchment					130.00			114.00
Robusta Cherry			130.00	137.00				

Raw Coffee Price (Karnataka) as on 04.01.2021 in Rs/50 Kg (New Crop)

Ar.Pmt	Ar.Chy	Rob.Pmt	Rob.Chy	
10150 - 10400	3900 - 4100	5600 - 6000	3050 - 3500	

	Export update: From 1st January 2020 to 31st December 2020 (in metric tonnes)								
	INDIAN COFFEE	Ar.Pmt	Ar.Chy	Rob.Pmt	Rob.Chy	Roasted seeds	R&G	Instant	Total
1	Provisional exports (Indian coffee)	30476	11892	28712	136162	62	259	17688	225251
2	Provisional exports corresponding period last year	36302	10952	33485	152271	78	195	27056	260340
3	Provisional re-exports	5	0	0	0	0	2	83128	83135
4	Provisional re-exports corresponding period last year	7	0	0	0	0	1	88089	88097
5	Total provisional exports (1+3)	30481	11789	28712	136162	62	261	100816	308385
6	Total provisional exports corresponding period last year (2+4)	36309	10952	33485	152271	78	196	115146	348437