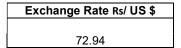
COFFEE BOARD: BENGALURU

Daily Coffee Market Report Friday February 05, 2021

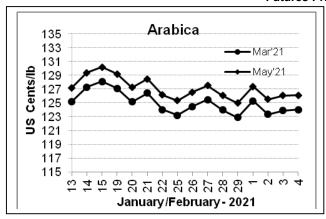
Futures Prices 04.02.2021									
ICE (New York)- Arabica	Price	LIFFE(London) – Robusta Price						
Month US cents / Ib		Rs/Kg	Month	US \$ / tonne and cents / lb in brackets		Rs/Kg			
Mar - 2021	124.05	199.48	Mar – 2021	1343	(60.92)	97.96			
May - 2021	126.15	202.86	May – 2021	1359	(61.64)	99.13			
July - 2021	128.10	205.99	July – 2021	1372	(62.23)	100.07			

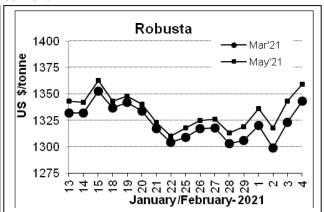
ICO Group Indicator price on 03.02.2021 and previous price in brackets

Other Mil	d Arabica	Robusta				
US Cents/Ib Rs/Kg		US Cents/lb	Rs/ K g			
163.08 (162.64)	262.24 (261.68)	71.52 (70.58)	115.01 (113.56)			



Futures Price Trend





Market Analysis

Coffee prices on Thursday settled higher, with robusta at a 2-week high.ICE March Arabica coffee closed up 0.10 cents/lb or 0.08% at 124.05 cents/lb. March Robusta coffee closed up at \$20 or 1.51% at \$1,343 a tonne.

Differentials.	Ar. Plant. A	Ar.Chy.AB	Rob.Pmt.AB	Rob.Chy.AB	
Differentials:	NY +50 to +52	NY -20 to -25	LIFFE +700 to +750	LIFFE +375 to +400	

ICTA Auction Prices Rs/Kg as on 28.01.2021

Grade	MNEB	AA	PB	Α	AB	В	С	BBB
New Season 2020-2021								
Arabica Plantation		283.00	243.00	271.00		233.00	194.00	
Arabica Cherry								
Season 2019-2020								
Arabica Plantation			-					
Arabica Cherry								
	RKR	Α	PB	AA	AB	В	С	BBB
Robusta Parchment								
Robusta Cherry							125.00	110.00

Raw Coffee Price (Karnataka) as on 03.02.2021 in Rs/50 Kg (New Crop)

Ar.Pmt	Ar.Chy	Rob.Pmt	Rob.Chy					
10000 - 10300	3900 - 4100	5200 - 5500	3000 - 3200					

	Export update: From 1st January 2021 to 04th February 2021 (in metric tonnes)								
	INDIAN COFFEE	Ar.Pmt	Ar.Chy	Rob.Pmt	Rob.Chy	Roasted seeds	R & G	Instant	Total
1	Provisional exports (Indian coffee)	4430	1521	979	7771	3	26	4646	19374
2	Provisional exports corresponding period last year	2871	1324	649	8253	4	9	1226	14335
3	Provisional re-exports	0	0	0	0	0	0	6120	6120
4	Provisional re-exports corresponding period last year	5	0	0	0	0	0	9274	9279
5	Total provisional exports (1+3)	4430	1521	979	7771	3	26	10766	25494
6	Total provisional exports corresponding period last year (2+4)	2876	1324	649	8253	4	9	10500	23614

Disclaimer: The Board neither guarantees the accuracy of the information nor accept any liability whatsoever for any direct or consequential loss arising from the use of this report