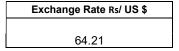
COFFEE BOARD: BENGALURU

Daily Coffee Market Report Friday, May 05, 2017

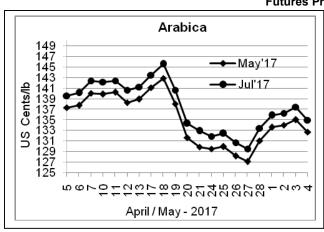
_ a, _ aaap aa, ,a, _ a								
Futures Prices 04.05.2017								
ICE (New	v York)- Arabica- US	cents / lb	LIFFE(London) – Robusta -US \$ / tonne and cents / lb ir brackets (10 MT contract)					
Month	Price	Prev. Price	Month	Price	Prev. Price			
May – 2017	132.70	135.00	May – 2017	1967 (89.22)	2009 (91.13)			
July – 2017	134.95	137.45	July – 2017	1992 (90.36)	2034 (92.26)			
Sep – 2017	137.30	139.70	Sep – 2017	2009 (91.13)	2049 (92.94)			

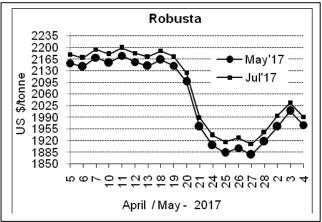
ICO Group Indicator price on 03.05.2017 and previous price in brackets

Other Mil	d Arabica	Robusta			
US Cents/lb Rs/kg		US Cents/lb	Rs/kg		
153.19 (152.16)	216.85 (215.16)	100.09 (98.56)	141.69 (139.37)		



Futures Price Trend





Market Analysis

ICE July arabica coffee futures settled down 2.5 cent, or 1.8 percent, at \$1.3495 per lb, with dealers pointing to resistance at \$1.37. July robusta coffee futures settled down \$42, or 2.1 percent, at \$1,992 per tonne, triggering sell-stops below the psychological support level of \$2,000.

	Ar. Plant. A	Ar.Chy.AB	Rob.Pmt.AB	Rob.Chy.AB	
Differentials:	NY +16 to +18	NY -20 to -22	LIFFE +525 to +550	LIFFE +80 to +90	

ICTA Auction Prices Rs/Kg as on 27.04.2017

to the second transfer of the second transfer								
Grade	MNEB	AA	PB	Α	AB	В	С	BBB
Arabica Plantation		226.50	200.50	214.50		190.00	173.66	139.00
Arabica Cherry			150.00				130.00	
	RKR	Α	PB	AA	AB	В	С	BBB
Robusta Parchment								
Robusta Cherry								

Raw Coffee Price (Karnataka) as on 03.05.2017 in Rs/50 kg

Ar.Pmt	Ar.Chy	Rob.Pmt	Rob.Chy		
8000 - 8150	4100	6000 - 6150	3100 - 3350		

Е	Export update: From 1 st January 2017 to 04 th May 2017 (in metric tonnes)								
	INDIAN COFFEE	Ar.Pmt	Ar.Chy	Rob.Pmt	Rob.Chy	Roasted seeds	R&G	Instant	Total
1	Provisional exports (Indian coffee)	15815	6744	10006	63535	16	113	15183	111411
2	Provisional exports corresponding period last year	21498	5649	9361	67238	17	74	7772	111610
3	Provisional re-exports	0	14	40	0	0	0	23423	23476
4	Provisional re-exports corresponding period last year	0	0	0	0	0	5	26932	26936
5	Total provisional exports (1+3)	15815	6757	10045	63535	16	113	38607	134887
6	Total provisional exports corresponding period last year (2+4)	21498	5649	9361	67238	17	79	34703	138546

Disclaimer: The Board neither guarantees the accuracy of the information nor accept any liability whatsoever for any direct or consequential loss arising from the use of this report