## COFFEE BOARD: BENGALURU

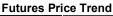
Daily Coffee Market Report Tuesday, June 13, 2017

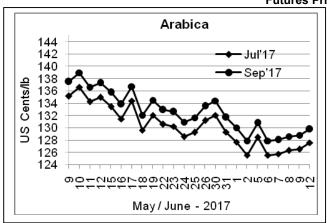
Daily Conce Market Report Tacsaay, June 10, 2017									
Futures Prices 12.06.2017									
ICE (New	/ York)- Arabica- US	cents / lb	LIFFE(London) – Robusta -US \$ / tonne and cents / lb brackets (10 MT contract)						
Month	Price	Prev. Price	Month	Price	Prev. Price				
July – 2017	127.60	126.55	July – 2017	2030 (92.08)	2002 (90.81)				
Sep – 2017	129.80	128.85	Sep – 2017	2048 (92.90)	2021 (91.67)				
Dec - 2017	133.30	132.35	Nov – 2017	2038 (92.44)	2011 (91.22)				

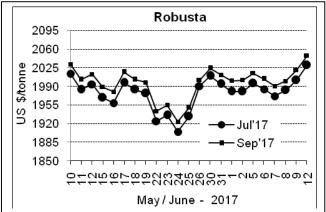
ICO Group Indicator price on 09.06.2017 and previous price in brackets

Other Mil	d Arabica	Robusta			
US Cents/lb	Rs/kg	US Cents/lb	Rs/kg		
145.17 (144.93)	205.92 (205.32)	99.79 (98.80)	141.55 (139.97)		

Exchange Rate Rs/ US \$				
64.34				







## **Market Analysis**

ICE September arabica coffee futures settled up 0.95 cent, or 0.7 percent, at \$1.298 per lb. July robusta coffee futures settled up \$28, or 1.4 percent, at \$2,030 per tonne after hitting \$2,032, the spot contracts highest since April 21.

	Ar. Plant. A	Ar.Chy.AB	Rob.Pmt.AB	Rob.Chy.AB
Differentials:	NY +15 to +18	NY -20 to -25	LIFFE +550 to +575	LIFFE +100 to +125

ICTA Auction Prices Rs/Kg as on 09.06.2017

Grade	MNEB	AA	PB	Α	AB	В	С	BBB
Arabica Plantation		219.00		208.00		175.00		115.00
Arabica Cherry					154.50		130.00	115.00
	RKR	Α	PB	AA	AB	В	С	BBB
Robusta Parchment	157.00		150.50	161.00	152.50		131.00	112.76

Raw Coffee Price (Karnataka) as on 10.06.2017 in Rs/50 kg

Ar.Pmt	Ar.Chy	Rob.Pmt	Rob.Chy	
7600 - 7700	4025 - 4100	6050 - 6200	3125 - 3275	

E	Export update: From 1 <sup>st</sup> January 2017 to 12 <sup>th</sup> June 2017 (in metric tonnes)								
	INDIAN COFFEE	Ar.Pmt	Ar.Chy	Rob.Pmt	Rob.Chy	Roasted seeds	R&G	Instant	Total
1	Provisional exports (Indian coffee)	21155	8095	15464	87151	19	122	21789	153795
2	Provisional exports corresponding period last year	27057	7537	14299	88326	18	83	10350	147671
3	Provisional re-exports	0	14	40	0	0	0	26423	26476
4	Provisional re-exports corresponding period last year	0	0	0	0	0	48	35489	35537
5	Total provisional exports (1+3)	21155	8108	15503	87151	19	122	48212	180271
6	Total provisional exports corresponding period last year (2+4)	27057	7537	14299	88326	18	131	45840	183208

Disclaimer: The Board neither guarantees the accuracy of the information nor accept any liability whatsoever for any direct or consequential loss arising from the use of this report