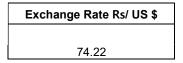
COFFEE BOARD: BENGALURU

Daily Coffee Market Report Tuesday June 29, 2021

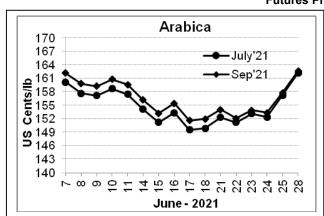
Futures Prices 28.06.2021								
ICE (New York)- Arabica	LIFFE(London) - Robusta Price						
Month	US cents / Ib	Rs/Kg	Month	US \$ / tonne and cents / lb in brackets		Rs/Kg		
July – 2021	162.25	265.48	July – 2021	1731	(78.52)	128.47		
Sep – 2021	162.70	266.22	Sep – 2021	1711	(77.61)	126.99		
Dec - 2021	165.45	270.72	Nov – 2021	1723	(78.15)	127.88		

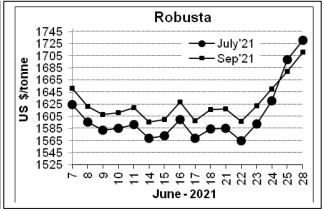
ICO Group Indicator price on 25.06.2021 and previous price in brackets

Other Mile	d Arabica	Robusta			
US Cents/lb	Rs/Kg	US Cents/lb	Rs/Kg		
189.60 (185.88) 310.24 (304.19)		87.51 (85.33)	143.19 (139.64)		



Futures Price Trend





Market Analysis

ICE Coffee prices on Monday rallied sharply, with arabica at a 2-week high on forecasts for Frost to hit Brazil's coffee crops. ICE Sep Arabica coffee closed up 4.90 cents/lb or 3.11% at 162.70 cents/lb. Sep Robusta coffee closed up at \$32 or 1.91% at \$1,711 a tonne.

Differentiale	Ar. Plant. A	Ar.Chy.AB	Rob.Pmt.AB	Rob.Chy.AB	
Differentials:	NY +18 to +20	NY -40 to -43	LIFFE +400 to +425	LIFFE +200 to +225	

ICTA Auction Prices Rs/Kg as on 22.04.2021

Grade	MNEB	AA	PB	Α	AB	В	С	BBB
New Season 2020-2021								
Arabica Plantation		293.00		261.00		233.00	213.00	136.56
Arabica Cherry								
	RKR	Α	PB	AA	AB	В	С	BBB
Robusta Parchment								
Robusta Cherry								

Raw Coffee Price (Karnataka) as on 28.06.2021 in Rs/50 Kg (New Crop)

Ar.Pmt	Ar.Chy	Rob.Pmt	Rob.Chy		
10900 - 11250	4500 - 4700	5400 - 5700	3200 - 3300		

	Export update: From 1 st January 2021 to 28 th June 2021 (in metric tonnes)								
	INDIAN COFFEE	Ar.Pmt	Ar.Chy	Rob.Pmt	Rob.Chy	Roasted seeds	R&G	Instant	Total
1	Provisional exports (Indian coffee)	27094	7675	13683	81169	25	112	12812	142568
2	Provisional exports corresponding period last year	21461	7893	16877	75775	27	83	6221	128337
3	Provisional re-exports	0	1	0	0	0	1	46491	46494
4	Provisional re-exports corresponding period last year	5	0	0	0	0	0	42256	42261
5	Total provisional exports (1+3)	27094	7676	13683	81169	25	113	59303	189062
6	Total provisional exports corresponding period last year (2+4)	21466	7893	16877	75775	27	83	48477	170599

Disclaimer: The Board neither guarantees the accuracy of the information nor accept any liability whatsoever for any direct or consequential loss arising from the use of this report