
## **COFFEE BOARD: BENGALURU**

Daily Coffee Market Report Monday August 23, 2021

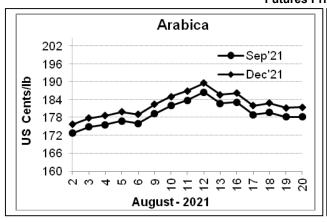
Futures Prices 20.08.2021									
ICE (	New York)- Arabica	Price	LI	LIFFE(London) – Robusta Price					
Month US cents / Ib		Rs/ <b>K</b> g	Month	US \$ / tonne in bra	Rs/Kg				
Sep – 2021	178.25	292.10	Sep – 2021	1862	(84.46)	138.40			
Dec - 2021	181.50	297.42	Nov – 2021	1882	(85.37)	139.89			
Mar – 2022	184.25	301.93	Jan – 2022	1874	(85.00)	139.29			

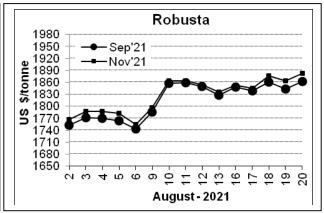
ICO Group Indicator price on 19.08.2021 and previous price in brackets

Other Mild Arabica			Robusta				
US Cents/lb Rs/Kg			U	S Cents/lb	Rs/Kg		
210.41 (21	12.01)	345.22 (347.14)	93	.91 (94.84)	154.08 (155.29)		



## **Futures Price Trend**





## **Market Analysis**

ICE Coffee prices on Friday recovered from early losses and settled slightly higher as the Brazilian real strengthens. ICE Sep Arabica coffee closed up 0.05 cents/lb or 0.03% at 178.25 cents/lb. Sep Robusta coffee closed up \$19 or 1.03 % at \$1,862 a tonne.

Differentiale	Ar. Plant. A	Ar.Chy.AB	Rob.Pmt.AB	Rob.Chy.AB	
Differentials:	NY +30 to +35	NY -30 to -35	LIFFE +250 to +300	LIFFE +100 to +125	

ICTA Auction Prices Rs/Kg as on 18.08.2021

Grade	MNEB	AA	PB	Α	AB	В	С	BBB
New Season 2020-2021								
Arabica Plantation				326.00				
Arabica Cherry				261.06	236.00		177.50	153.06
	RKR	Α	PB	AA	AB	В	С	BBB
Robusta Parchment				157.00				128.50
Robusta Cherry		140.50	136.46	150.00	136.76		135.50	132.20

Raw Coffee Price (Karnataka) as on 16.08.2021 in Rs/50 Kg (New Crop)

Ar.Pmt	Ar.Chy	Rob.Pmt	Rob.Chy	
12400 - 12600	5600 - 5750	5650 - 5850	3325 - 3400	

	Export update: From 1st January 2021 to 19th August 2021 (in metric tonnes)								
	INDIAN COFFEE	Ar.Pmt	Ar.Chy	Rob.Pmt	Rob.Chy	Roasted seeds	R&G	Instant	Total
1	Provisional exports (Indian coffee)	31180	8558	18940	108743	35	158	15373	182986
2	Provisional exports corresponding period last year	25459	8983	21880	99365	27	146	8704	164565
3	Provisional re-exports	0	1	0	0	0	1	59885	59887
4	Provisional re-exports corresponding period last year	5	0	0	0	0	0	53093	53098
5	Total provisional exports (1+3)	31180	8559	18940	108743	35	159	75258	242873
6	Total provisional exports corresponding period last year (2+4)	25464	8983	21880	99365	27	146	61797	217663

Disclaimer: The Board neither guarantees the accuracy of the information nor accept any liability whatsoever for any direct or consequential loss arising from the use of this report