
COFFEE BOARD: BENGALURU Daily Coffee Market Report, Thursday, November 22, 2018

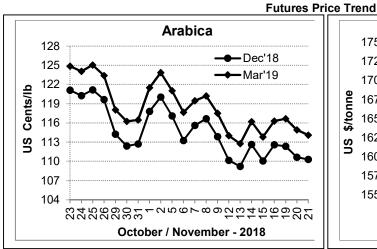
Futures Prices 21.11.2018								
ICE (New	/ York)- Arabica- US	cents / lb	LIFFE(London) – Robusta -US \$ / tonne and cents / lb in brackets (10 MT contract)					
Month	Month Price		Month	Price	Prev. Price			
Dec – 2018	110.30	110.65	Nov – 2018	1585 (71.89)	1599 (72.53)			
Mar – 2019	114.10	114.90	Jan – 2019	1615 (73.26)	1625 (73.71)			
May – 2019	116.95	117.75	Mar – 2019	1623 (73.62)	1637 (74.25)			

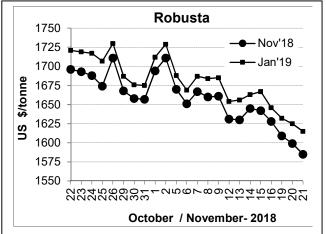
ICO Group Indicator price on 20.11.2018 and previous price in brackets

Other Mile	d Arabica	Robusta			
US Cents/lb Rs/kg		US Cents/lb	Rs/kg		
136.21 (137.57)	214.20 (218.07)	82.46 (82.67)	129.67 (131.04)		

Exchange Rate Rs/ US \$
71.33







Market Analysis

ICE arabica coffee prices fell as concerns about plentiful supplies for the commodity continued to weigh. March arabica coffee settled down 0.8 cent, or 0.7 percent, at \$1.141 per lb. Volumes were light ahead of the U.S. Thanksgiving holiday on Thursday. Prices were pressured by a weakening of the currency of top producer Brazil. January robusta coffee settled down \$10, or 0.6 percent, at \$1,615 per tonne.

	Ar. P	ant. A	Ar.Ch	Ar.Chy.AB		Rob.Pmt.AB		Rob.Chy.AB	
Differentials:	s: NY +8 to		NY -15 to -18		LIFFE +750 to +800		LIFFE +200 to +225		
ICTA Auction Prices Rs/Kg as on 15.11.2018									
Grade	MNEB	AA	PB	Α	AB	В	С	BBB	
Arabica Plantation			215.00	215.00		183.00		128.00	
Arabica Cherry		191.00			159.00				
	RKR	Α	PB	AA	AB	В	С	BBB	
Robusta Parchment									
Robusta Cherry		151 50	145 50	154 10	149 00		143.00		

Raw Coffee Price (Karnataka) as on 19.11.2018 in Rs/50 kg (New Crop)

Ar.Pmt	Ar.Chy	Rob.Pmt	Rob.Chy
7350 - 7800	3500 - 3800	6900 - 7000	3400 - 3550

-	xport update: From 1st January 2018 to 20th November 2018 (in metric tonnes)								
	INDIAN COFFEE	Ar.Pmt	Ar.Chy	Rob.Pmt	Rob.Chy	Roasted seeds	R&G	Instant	Total
1	Provisional exports (Indian coffee)	37826	12285	24313	144240	97	225	25841	244827
2	Provisional exports corresponding period last year	30845	11081	28724	171149	51	222	39560	281630
3	Provisional re-exports	0	0	0	0	0	0	78892	78892
4	Provisional re-exports corresponding period last year	0	14	40	0	0	0	53901	53954
5	Total provisional exports (1+3)	37826	12285	24313	144240	97	225	104733	323719
6	Total provisional exports corresponding period last year (2+4)	30845	11094	28763	171149	51	222	93460	335585

Disclaimer: The Board neither guarantees the accuracy of the information nor accept any liability whatsoever for any direct or consequential loss arising from the use of this report