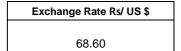
COFFEE BOARD: BENGALURU

Daily Coffee Market Report Friday, February 26, 2016

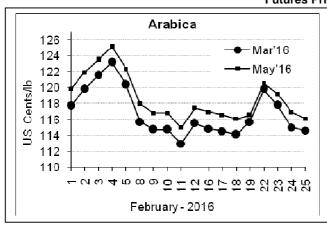
Futures Prices 25.02.2016									
ICE (New	/ York)- Arabica- US	cents / lb	LIFFE(London) – Robusta -US \$ / tonne and cents / lb ir brackets (10 MT contract)						
Month Price		Prev. Price	Month	nth Price					
Mar – 2016	114.65	115.05	Mar - 2016	1329 (60.28)	1335 (60.55)				
May – 2016	116.15	117.00	May - 2016	1368 (62.05)	1371 (62.19)				
July – 2016	118.05	118.85	July – 2016	1397 (63.37)	1402 (63.59)				

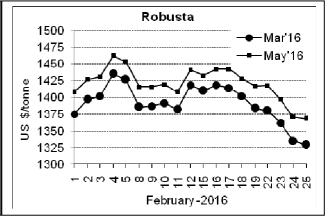
ICO Group Indicator price on 24.02.2016 and previous price in brackets

Other Mil	d Arabica	Rob	Robusta			
US Cents/lb Rs/kg		US Cents/lb	Rs/kg			
147.67 (149.81)	223.33 (226.47)	71.89 (72.97)	108.72 (110.31)			









Market Analysis

ICE May Arabica coffee futures settled down 0.85 cents, or 0.7 percent, to end at \$1.1615 per lb. LIFFE May robusta coffee futures settled down \$3 at \$1,368 per tonne.

	Ar. Plant. A	Ar.Chy.AB	Rob.Pmt.AB	Rob.Chy.AB
Differentials:	NY +35 to +40	NY -22 to -25	LIFFE +600 to +650	LIFFE +200 to +220

ICTA Auction Prices Rs/Kg as on 18.02.2016 (2014-15 season crop)

· · · · · · · · · · · · · · · · · · ·									
Grade			PB	Α	AB	В	С	BBB	
Arabica Plantation			228.10						
Arabica Cherry				146.00				101.50	
	RKR	Α	PB	AA	AB	В	С	BBB	
Robusta Parchment				119.00	118.00		110.00		
Robusta Cherry									

ICTA Auction Prices Rs/Kg as on 18.02.2016 (2015-16 season crop)

Grade	MNEB	AA	PB	Δ	AB	В	С	BBB
Arabica Plantation			197.40	232.00		181.00	142.00	113.00
Arabica Cherry								

Raw Coffee Price (Karnataka) as on 25.02.2016 in Rs/50 kg

Ar.Pmt	Ar.Chy	Rob.Pmt	Rob.Chy
8250 - 8360	3250 - 3400	5700 - 5910	2675 - 2750

Export update: From 1 st January 2016 to 25 th February 2016 (in metric tonnes)									
	INDIAN COFFEE	Ar.Pmt	Ar.Chy	Rob.Pmt	Rob.Chy	Roasted seeds	R & G	Instant	Total
1	Provisional exports (Indian coffee)	9604	2008	2100	20393	6	41	3234	37386
2	Provisional exports corresponding period last year	6682	2600	2788	16494	4	31	2948	31549
3	Provisional re-exports	0	0	0	0	0	5	12250	12255
4	Provisional re-exports corresponding period last year	0	0	0	0	6	12	10174	10192
5	Total provisional exports (1+3)	9604	2008	2100	20393	6	46	15484	49641
6	Total provisional exports corresponding period last year (2+4)	6682	2600	2788	16494	10	44	13122	41741

Disclaimer The Board neither guarantees the accuracy of the information nor accept any liability whatsoever for any direct or consequential loss arising from the use of this report