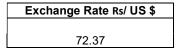
COFFEE BOARD: BENGALURU

Daily Coffee Market Report Thursday February 25, 2021

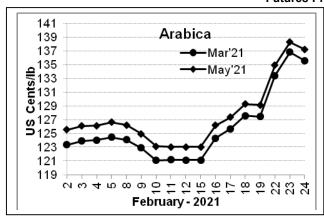
	Daily Co.	iloo mainot ito	port indibady	I Columny E	,					
	Futures Prices 24.02.2021									
ICE (New York)- Arabica	Price	LIFFE(London) – Robusta Price							
Month	US cents / lb	Rs/ K g	Month	US \$ / tonne and cents / lb in brackets		/ Ib Rs/Kg				
Mar - 2021	135.65	216.43	Mar – 2021	1447	(65.63)	104.72				
May - 2021	137.25	218.98	May - 2021	1463	(66.36)	105.88				
July - 2021	139.05	221.85	July – 2021	1482	(67.22)	107.25				

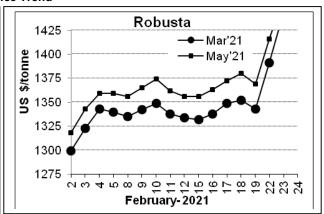
ICO Group Indicator price on 23.02.2021 and previous price in brackets

Other Mil	d Arabica	Robusta			
US Cents/lb Rs/Kg		US Cents/lb	Rs/ K g		
177.29 (174.38)	282.86 (278.22)	76.66 (74.90)	122.31 (119.50)		



Futures Price Trend





Market Analysis

ICE Coffee prices on Wednesday settled mixed a stronger dollar on Wednesday sparked profit-taking and long liquidation in arabica futures. ICE March Arabica coffee closed down 1.05 cents/lb or 0.76% at 135.65 cents/lb. March Robusta coffee closed up at \$53 or 0.21% at \$1,447 a tonne.

Diffe	Ar. Plant. A	Ar.Chy.AB	Rob.Pmt.AB	Rob.Chy.AB	
Differentials:	NY +37 to +40	NY -20 to -25	LIFFE +650 to +700	LIFFE +325 to +350	

ICTA Auction Prices Rs/Kg as on 18.02.2021

Grade	MNEB	AA	PB	Α	AB	В	С	BBB		
New Season 2020-202										
Arabica Plantation		283.00		262.00		228.50				
Arabica Cherry						0.00				
<u> </u>										
	RKR	Α	PB	AA	AB	В	С	BBB		
Robusta Parchment										
Robusta Cherry										

Raw Coffee Price (Karnataka) as on 22.02.2021 in Rs/50 Kg (New Crop)

Ar.Pmt	Ar.Chy	Rob.Pmt	Rob.Chy		
9800 - 10100	3850 - 4000	5200 - 5400	2850 - 3000		

	Export update: From 1st January 2021 to 24th February 2021 (in metric tonnes)								
	INDIAN COFFEE	Ar.Pmt	Ar.Chy	Rob.Pmt	Rob.Chy	Roasted seeds	R&G	Instant	Total
1	Provisional exports (Indian coffee)	8262	2470	1837	17966	12	42	7702	38290
2	Provisional exports corresponding period last year	6051	2554	1779	18124	13	28	1843	30393
3	Provisional re-exports	0	1	0	0	0	0	10064	10065
4	Provisional re-exports corresponding period last year	5	0	0	0	0	0	16017	16023
5	Total provisional exports (1+3)	8262	2471	1837	17966	12	42	17765	48355
6	Total provisional exports corresponding period last year (2+4)	6056	2554	1779	18124	13	28	17860	46416

Disclaimer: The Board neither guarantees the accuracy of the information nor accept any liability whatsoever for any direct or consequential loss arising from the use of this report