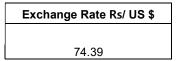
COFFEE BOARD: BENGALURU Daily Coffee Market Report Thursday January 06, 2022

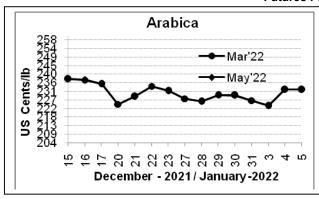
Bany Gonce market report marsaay banaary 00, 2022										
Futures Prices 05.01.2022										
ICE (New York)- Arabica F	Price	LII	LIFFE(London) – Robusta Price						
Month	US cents / lb	Rs/Kg	Month	US \$ / tonne and cents / lb in brackets						
Mar – 2022	231.75	380.07	Jan - 2022	2441 (110.72)	181.59					
May – 2022	231.80	380.16	Mar - 2022	2321 (105.28)	172.66					
July – 2022	231.35	379.42	May - 2022	2270 (102.97)	168.87					

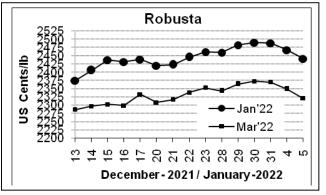
ICO Group Indicator price on 04.01.2022 and previous price in brackets

Other Mil	d Arabica	Robusta			
US Cents/lb Rs/Kg			S Cents/lb	Rs/Kg	
265.43 (255.90) 435.31 (420.41)		114	.01 (114.82)	186.98 (188.64)	



Futures Price Trend





Market Analysis

ICE Coffee prices on Wednesday were steady to lower. Increased coffee exports from Costa Rica weighed on prices after the Costa Rican Coffee Institute reported that Costa Rica Dec coffee exports rose. ICE March Arabica coffee futures settled unchanged at 231.75 cents/lb. Mar Robusta coffee closed down \$28 or 1.19% at \$2,321 a tonne.

Differentials:	Ar. Plant. A	Ar.Chy.AB	Rob.Pmt.AB	Rob.Chy.AB	
	NY +15 to +20	NY -50 to -55	LIFFE +100 to +150	LIFFE -75 to -125	

ICTA Auction Prices Rs/Kg as on 22.12.2021

· · · · · · · · · · · · · · · · · · ·									
Grade	MNEB	AA	PB	Α	AB	В	С	BBB	AAA
New Season 2020-202									
Arabica Plantation									
Arabica Cherry							174.00	170.00	
	RKR	Α	PB	AA	AB	В	С	BBB	AAA
Robusta Parchment									
Robusta Cherry	-	160.00	155.00	170.00	156.00		152.00	151.06	173.00

Raw Coffee Price (Karnataka) as on 03.01.2022 in Rs/50 Kg (New Crop)

Ar.Pmt	Ar.Chy	Rob.Pmt	Rob.Chy		
15150 - 15250	6750 - 6850	6800 - 7000	3800 - 3850		

	Export update: From 1st January 2021 to 31st December 2021 (in metric tonnes)								
	INDIAN COFFEE	Ar.Pmt	Ar.Chy	Rob.Pmt	Rob.Chy	Roasted seeds	R&G	Instant	Total
1	Provisional exports (Indian coffee)	37929	12524	29375	194558	91	276	29901	304655
2	Provisional exports corresponding period last year	30476	11798	28572	135883	62	253	16878	223921
3	Provisional re-exports	0	3	0	0	0	3	93185	93191
4	Provisional re-exports corresponding period last year	5	0	0	0	0	2	82459	82467
5	Total provisional exports (1+3)	37929	12526	29375	194558	91	279	123087	397846
6	Total provisional exports corresponding period last year (2+4)	30481	11798	28572	135883	62	255	99337	306388