COFFEE BOARD: BENGALURU

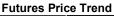
Daily Coffee Market Report Thursday, July 13, 2017

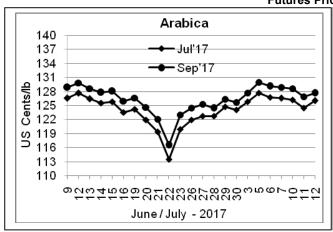
zanj conco markot koport marcadj, carj 10, zom									
Futures Prices 12.07.2017									
ICE (New York)- Arabica- US cents / Ib LIFFE(London) - Robusta -US \$ / tonne and cents brackets (10 MT contract)									
Month	Month Price Prev. Pric		Month	Price	Prev. Price				
July – 2017	126.00	124.45	July – 2017	2131 (96.66)	2107 (95.57)				
Sep – 2017	127.60	126.90	Sep – 2017	2097 (95.12)	2072 (93.98)				
Dec – 2017	131.15	130.45	Nov – 2017	2077 (94.21)	2057 (93.30)				

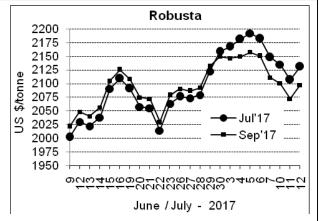
ICO Group Indicator price on 11.07.2017 and previous price in brackets

Other Mil	d Arabica	Robusta			
US Cents/Ib Rs/kg		US Cents/lb	Rs/kg		
144.09 (145.64)	204.89 (207.10)	102.50 (103.51)	145.75 (147.19)		

Exchange Rate Rs/ US \$					
64.50					







Market Analysis

ICE September arabica coffee futures settled up 0.7 cent, or 0.55 percent, at \$1.276 per lb. September robusta coffee futures settled up \$25, or 1.21 percent, at \$2,097 per tonne, as chart signals strengthened after four sessions of losses.

	Ar. Plant. A	Ar.Chy.AB	Rob.Pmt.AB	Rob.Chy.AB	
Differentials:	NY +15 to +18	NY -9 to -13	LIFFE +450 to +475	LIFFE +25 to +50	

ICTA Auction Prices Rs/Kg as on 22.06.2017

Grade	MNEB	AA	PB	Α	AB	В	С	BBB
Arabica Plantation								
Arabica Cherry		208.00		206.00	156.00		134.00	115.00
	RKR	Α	PB	AA	AB	В	С	BBB
Robusta Parchment	161.00		153.00				140.00	
Robusta Cherry								

Raw Coffee Price (Karnataka) as on 08.07.2017 in Rs/50 kg

Ar.Pmt	Ar.Chy	Rob.Pmt	Rob.Chy		
7600 - 7700	4000 - 4400	6250 - 6350	3250 - 3400		

Е	Export update: From 1st January 2017 to 12th July 2017 (in metric tonnes)								
	INDIAN COFFEE	Ar.Pmt	Ar.Chy	Rob.Pmt	Rob.Chy	Roasted seeds	R&G	Instant	Total
1	Provisional exports (Indian coffee)	24227	8447	18636	104689	21	142	27176	183337
2	Provisional exports corresponding period last year	30308	8089	17388	103632	23	122	13334	172897
3	Provisional re-exports	0	14	40	0	0	0	29534	29587
4	Provisional re-exports corresponding period last year	0	0	0	0	0	48	42985	43032
5	Total provisional exports (1+3)	24227	8460	18675	104689	21	142	56710	212924
6	Total provisional exports corresponding period last year (2+4)	30308	8089	17388	103632	23	169	56319	215929

Disclaimer: The Board neither guarantees the accuracy of the information nor accept any liability whatsoever for any direct or consequential loss arising from the use of this report