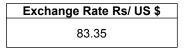
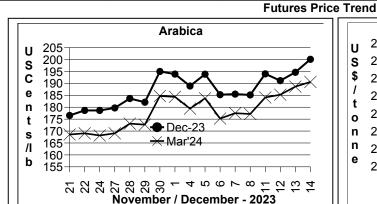
COFFEE BOARD: BENGALURU Daily Coffee Market Report Friday December 15, 2023

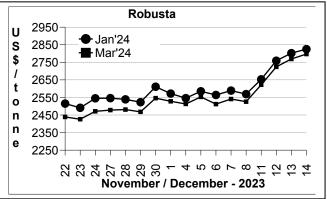
Futures Prices 14.12.2023								
ICE (New York)- Arabica	LI	LIFFE(London) – Robusta Price					
Month	US cents / Ib	Rs/Kg	Month	US \$ / tonne and cents / Ib in brackets		Rs/Kg		
Dec – 2023	200.10	367.69	Jan – 2024	2825	(128.14)	235.46		
Mar – 2024	190.60	350.24	Mar – 2024	2797	(126.87)	233.13		
May - 2024	187.25	344.08	May - 2024	2741	(124.33)	228.46		

ICO Group Indicator price on 13.12.2023 and previous price in brackets

Other Mild Arabica			Robusta			
US Cents/lb Rs/Kg		US	Cents/lb	Rs/Kg		
210.57 (207.	51)	386.93 (381.49)	137.0	3 (134.57)	251.80 (247.40)	







Market Analysis

ICE Coffee prices Thursday posted moderate gains, with arabica climbing to a $7-\frac{3}{4}$ month high. Ongoing dry weather in Brazil risks damaging coffee crops and has boosted coffee prices. ICE March arabica coffee closed up 1.95 or 1.03% at 190.60 cents/lb. ICE Jan robusta coffee closed up \$23 or 0.82% at \$2825/ton.

Differentiales	Ar. Plant. A	Ar.Chy.AB	Rob.Pmt.AB	Rob.Chy.AB	
Differentials:	NY +10 to +12	NY -15 to - 20	LIFFE +800 to + 850	LIFFE +450 to +500	

ICTA Auction Prices Rs/Kg as on 07.12.2023 Grade MNEB AA PB AB В C BBB AAA New Season 2022-2023 Arabica Plantation 315.00 343.00 249.46 Arabica Cherry 252.26 230.00 ---RKR Α PB AA AB В **BBB** AAA Robusta Parchment 278.00 Robusta Cherry 275.50 272.00 279.00 262.00 231.50

Raw Coffee Price (Karnataka) as on 14.12.2023 in Rs/50 Kg (New Crop)

Ar.Pmt	Ar.Chy	Rob.Pmt	Rob.Chy	
13100 - 13300	7350 - 7600	10400 - 10500	6250 - 6400	

	Export update: From 1st January 2023 to 14th December 2023 (in metric tonnes)								
	INDIAN COFFEE	Ar.Pmt	Ar.Chy	Rob.Pmt	Rob.Chy	Roasted seeds	R&G	Instant	Total
1	Provisional exports (Indian coffee)	37024	8300	28616	155978	46	398	35591	265952
2	Provisional exports corresponding period last year	34242	8532	29069	185878	113	278	32732	290844
3	Provisional re-exports	6	0	0	0	0	0	100717	100723
4	Provisional re-exports corresponding period last year	0	0	0	0	0	0	94502	94502
5	Total provisional exports (1+3)	37030	8300	28616	155978	46	398	136308	366675
6	Total provisional exports corresponding period last year (2+4)	34242	8532	29069	185878	113	278	127235	385346

Disclaimer: The Board neither guarantees the accuracy of the information nor accept any liability whatsoever for any direct or consequential loss arising from the use of this report.