COFFEE BOARD: BENGALURU

Daily Coffee Market Report Tuesday January 23, 2018

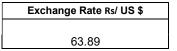
Daily Collect Market Report Tacsaay Calladry 20, 2010									
Futures Prices 22.01.2018									
ICE (New	/ York)- Arabica- US	cents / lb	LIFFE(London) – Robusta -US \$ / tonne and cents / lb in brackets (10 MT contract)						
Month	Price	Prev. Price	Month	Price	Prev. Price				
Mar – 2018	122.55	121.25	Jan – 2018	1783 (80.88)	1776 (80.56)				
May – 2018	125.00	123.70	Mar – 2018	1767 (80.15)	1756 (79.65)				
July – 2018	127.35	126.10	May - 2018	1751 (79.42)	1742 (79.02)				

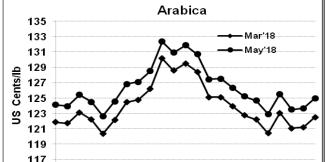
Futures Price Trend

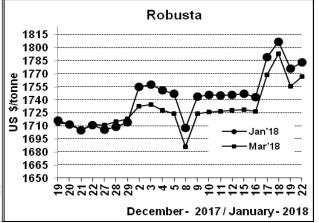
ICO Group Indicator price on 19.01.2018 and previous price in brackets

Other Mil	d Arabica	Robusta				
US Cents/lb	Rs/kg	US Cents/lb	Rs/kg			
135.99 (135.88)	191.54 (190.88)	89.16 (90.73)	125.58 (127.46)			

December - 2017 / January - 2018







Market Analysis

ICE March Arabica coffee futures settled up 1.30 cents at 122.55 cents/lb. March robusta coffee futures settled down \$11 at \$1,767 a tonne, market sources pointed to producer hedging and speculative selling after the contract hit a 1-1/2-month high of \$1,794 in the preceding session.

	Ar. Plant. A	Ar.Chy.AB	Rob.Pmt.AB	Rob.Chy.AB
Differentials:	NY +15 to +18	NY -20 to -25	LIFFE +550 to +600	LIFFE +100 to +140
		•		

ICTA Auction Prices Rs/Kg as on 18.01.2018

10 1A Auditor 1 11000 Northy do on 10.01.2010										
Grade	MNEB	AA	PB	Α	AB	В	С	BBB		
Arabica Plantation			164.00			162.00	143.00			
Arabica Cherry										
	RKR	Α	PB	AA	AB	В	С	BBB		
Robusta Parchment					140.00					
Robusta Cherry			124.00	133.00						

Raw Coffee Price (Karnataka) as on 20.01.2018 in Rs/50 kg (New Crop) Ar.Chy Ar.Pmt Rob.Pmt Rob.Chy 7100 - 7300 3650 -3900 2800 - 2950

5450 - 5600

Е	Export update: From 1 st January 2018 to 22 nd January 2018 (in metric tonnes)									
	INDIAN COFFEE	Ar.Pmt	Ar.Chy	Rob.Pmt	Rob.Chy	Roasted seeds	R&G	Instant	Total	
1	Provisional exports (Indian coffee)	2202	824	733	6650	3	13	2562	12986	
2	Provisional exports corresponding period last year	1084	932	1093	5452	0	20	1789	10371	
3	Provisional re-exports	0	0	0	0	0	0	3070	3070	
4	Provisional re-exports corresponding period last year	0	0	0	0	0	0	4358	4358	
5	Total provisional exports (1+3)	2202	824	733	6650	3	13	5631	16056	
6	Total provisional exports corresponding period last year (2+4)	1084	932	1093	5452	0	20	6147	14729	

Disclaimer: The Board neither guarantees the accuracy of the information nor accept any liability whatsoever for any direct or consequential loss arising from the use of this report