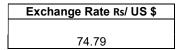
COFFEE BOARD: BENGALURU

Daily Coffee Market Report Monday April 26, 2021

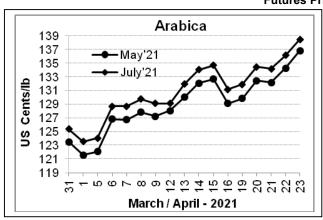
Futures Prices 23.04.2021								
ICE (New York)- Arabica	Price	LIFFE(London) - Robusta Price					
Month	US cents / Ib	Rs/Kg	Month	US \$ / tonne and cents / lb in brackets		Rs/Kg		
May - 2021	136.85	225.64	May – 2021	1387	(62.91)	103.73		
July – 2021	138.50	228.36	July – 2021	1416	(64.23)	105.90		
Sep – 2021	140.40	231.50	Sep - 2021	1436	(65.14)	107.40		

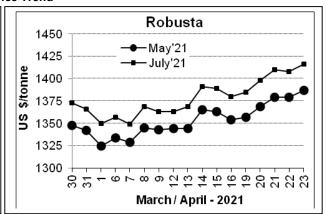
ICO Group Indicator price on 22.04.2021 and previous price in brackets

Other Mil	d Arabica	Robusta			
US Cents/lb	Rs/ K g	US Cents/lb	Rs/ K g		
171.13 (169.41)	282.73 (280.49)	75.36 (75.54)	124.51 (125.07)		



Futures Price Trend





Market Analysis

ICE Coffee prices on Friday settled moderately higher, with arabica at a 7-week high on drought concerns in Brazil and robusta at a 5-week high. ICE July Arabica coffee closed up 2.35 cents/lb or 1.73% at 138.50 cents/lb and ICE July Robusta coffee closed up at \$8 or 0.57% at \$1,416 a tonne.

Diffe we will also	Ar. Plant. A	Ar.Chy.AB	Rob.Pmt.AB	Rob.Chy.AB
Differentials:	NY +35 to +37	NY -20 to -25	LIFFE +575 to +600	LIFFE +300 to +325

ICTA Auction Prices Rs/Kg as on 22.04.2021

U								
Grade	MNEB	AA	PB	Α	AB	В	С	BBB
New Season 2020-2021								
Arabica Plantation		293.00		261.00		233.00	213.00	136.56
Arabica Cherry								
	RKR	Α	PB	AA	AB	В	С	BBB
Robusta Parchment							-	
Robusta Cherry					-			

Raw Coffee Price (Karnataka) as on 22.04.2021 in Rs/50 Kg (New Crop)

Ar.Pmt	Ar.Chy	Rob.Pmt	Rob.Chy		
9900 - 10200	3900 - 4000	5100 - 5400	2900 - 3100		

	Export update: From 1st January 2021 to 23rd April 2021 (in metric tonnes)								
	INDIAN COFFEE	Ar.Pmt	Ar.Chy	Rob.Pmt	Rob.Chy	Roasted seeds	R&G	Instant	Total
1	Provisional exports (Indian coffee)	18427	5138	7010	51736	22	70	10873	93275
2	Provisional exports corresponding period last year	12878	4776	8564	42823	18	53	3906	73017
3	Provisional re-exports	0	1	0	0	0	0	26803	26805
4	Provisional re-exports corresponding period last year	5	0	0	0	0	0	27375	27380
5	Total provisional exports (1+3)	18427	5140	7010	51736	22	70	37675	120080
6	Total provisional exports corresponding period last year (2+4)	12883	4776	8564	42823	18	53	31281	100398

Disclaimer: The Board neither guarantees the accuracy of the information nor accept any liability whatsoever for any direct or consequential loss arising from the use of this report