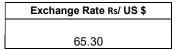
COFFEE BOARD: BENGALURU

Daily Coffee Market Report Friday November 17, 2017

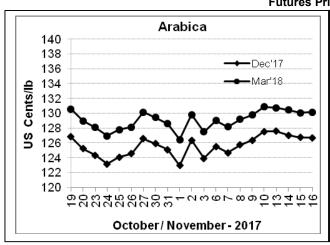
Daily Collect Market Report Finally Revenue: 11, 2011									
Futures Prices 16.11.2017									
ICE (Ne	w York)- Arabica- US	cents / lb	LIFFE(London) – Robusta -US \$ / tonne and cents / lb ii brackets (10 MT contract)						
Month Price		Prev. Price	Month	Price	Prev. Price				
Dec – 2017	126.70	126.75	Nov – 2017	1884 (85.46)	1894 (85.91)				
Mar – 2018	130.15	130.10	Jan – 2018	1845 (83.69)	1847 (83.78)				
May – 2018	132.35	132.35	Mar – 2018	1822 (82.64)	1826 (82.83)				

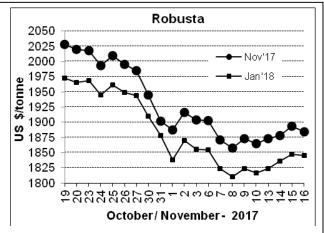
ICO Group Indicator price on 15.11.2017 and previous price in brackets

Other Mil	d Arabica	Robusta			
US Cents/lb Rs/kg		US Cents/lb	Rs/kg		
141.42 (141.60)	203.59 (204.07)	93.26 (92.55)	134.26 (133.38)		



Futures Price Trend





Market Analysis

ICE December arabica coffee futures settled down 0.05 cent at \$1.267 per lb. January robusta coffee futures settled down \$2 at \$1,845 per tonne.

	Ar. Plant. A	Ar.Chy.AB	Rob.Pmt.AB	Rob.Chy.AB LIFFE +100 to +120	
Differentials:	NY +15	NY -20 to -25	LIFFE +500 to +550		

ICTA Auction Prices Rs/Kg as on 09.11.2017

Grade	MNEB	AA	PB	Α	AB	В	С	BBB
Arabica Plantation		206.00		203.00		168.00	135.00	120.00
Arabica Cherry		206.00			145.00			
	RKR	Α	PB	AA	AB	В	С	BBB
Robusta Parchment	150.00				146.00			
Robusta Cherry					126.00			112.00

Raw Coffee Price (Karnataka) as on 16.11.2017 in Rs/50 kg

Ar.Pmt	Ar.Chy	Rob.Pmt	Rob.Chy		
6900 - 7050	3675 - 3900	5650 - 5850	2900 - 3100		

Е	Export update: From 1 st January 2017 to 16 th November 2017 (in metric tonnes)								
	INDIAN COFFEE	Ar.Pmt	Ar.Chy	Rob.Pmt	Rob.Chy	Roasted seeds	R&G	Instant	Total
1	Provisional exports (Indian coffee)	30949	11109	28488	173683	52	246	40869	285395
2	Provisional exports corresponding period last year	37098	10867	26582	156281	50	202	21973	253052
3	Provisional re-exports	0	14	40	0	0	0	53893	53946
4	Provisional re-exports corresponding period last year	0	0	0	0	1	157	66731	66889
5	Total provisional exports (1+3)	30949	11123	28527	173683	52	246	94761	339341
6	Total provisional exports corresponding period last year (2+4)	37098	10867	26582	156281	50	359	88704	319941

Disclaimer: The Board neither guarantees the accuracy of the information nor accept any liability whatsoever for any direct or consequential loss arising from the use of this report