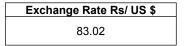
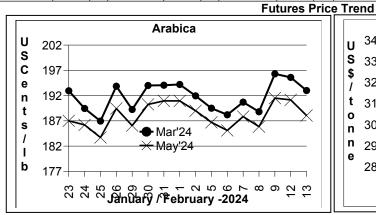
## COFFEE BOARD: BENGALURU Daily Coffee Market Report Wednesday February 14, 2024

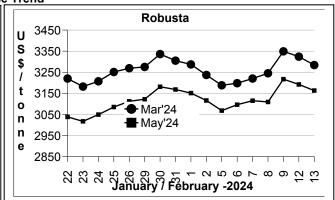
Futures Prices 13.02.2024										
ICE (	New York)- Arabica	Price	LI	LIFFE(London) – Robusta Price						
Month US cents / Ib		Rs/Kg	Month	US \$ / to cents / lb i	Rs/Kg					
Mar – 2024	193.00	353.24	Mar – 2024	3284	(148.96)	272.64				
May - 2024	188.05	344.18	May - 2024	3163	(143.47)	262.59				
July – 2024	187.30	342.81	July – 2024	3077	(139.57)	255.45				

ICO Group Indicator price on 12.02.2024 and previous price in brackets

Other Mile	d Arabica	Robusta				
US Cents/lb	Rs/Kg	US Cents/lb	Rs/Kg			
214.67 (215.14)	392.91 (393.67)	156.83 (157.98)	287.04 (289.08)			







## **Market Analysis**

ICE Coffee prices on Tuesday settled moderately lower. Tuesday's rally in the dollar index to a 3-month high is bearish for most commodity prices, including coffee. Also, coffee prices retreat on dollar strength and forecasts for rain in Brazil. ICE March arabica coffee closed down 2.60 cents/lb or 1.33% at 193.00 cents/lb and ICE march robusta coffee closed down \$40 or 1.20% at \$3284/ton.

Differentials:	Ar. P			Ar.Chy.AB NY -20 to - 25 LIF		Rob.Pmt.AB		Rob.Chy.AB		
Differentials.	NY +1					E +700 to +	750	LIFFE +350 to +400		
,	ICTA Auction Prices Rs/Kg as on 08.02.2024									
Grade	MNEB	AA	PB	Α	AB	В	С	BBB	AAA	
New Season 2023-2024	Ļ									
Arabica Plantation		410.00	360.00	393.00		358.50	335.00	272.00		
Grade	MNEB	AA	PB	Α	AB	В	С	BBB	AAA	

Grade	MNEB	AA	PB	Α	AB	В	С	BBB	AAA
Season 2022-2023									
Arabica Plantation									
Arabica Cherry			286.00		295.00		257.00		
	RKR	Α	PB	AA	AB	В	С	BBB	AAA
Robusta Parchment									
Robusta Cherry			304.26	315.00	305.00		290.00		

Raw Coffee Price (Karnataka) as on 13.02.2024 in Rs/50 Kg (New Crop)

Ar.Pmt	Ar.Chy	Rob.Pmt	Rob.Chy	
14400 - 14500	7750 - 8000	12700 - 13000	7300 - 7600	

	Export update: From 1st January 2024 to 13th February 2024 (in metric tonnes)								
	INDIAN COFFEE	Ar.Pmt	Ar.Chy	Rob.Pmt	Rob.Chy	Roasted seeds	R&G	Instant	Total
1	Provisional exports (Indian coffee)	3714	1265	1680	19541	10	41	8137	34389
2	Provisional exports corresponding period last year	5598	914	1493	18843	7	53	4781	31688
3	Provisional re-exports	0	0	0	0	0	0	9756	9756
4	Provisional re-exports corresponding period last year	0	0	0	0	0	0	10582	10582
5	Total provisional exports (1+3)	3714	1265	1680	19541	10	41	17893	44145
6	Total provisional exports corresponding period last year (2+4)	5598	914	1493	18843	7	53	15363	42270

Disclaimer: The Board neither guarantees the accuracy of the information nor accept any liability whatsoever for any direct or consequential loss arising from the use of this report.