
COFFEE BOARD: BENGALURU

Daily Coffee Market Report Tuesday August 17, 2021

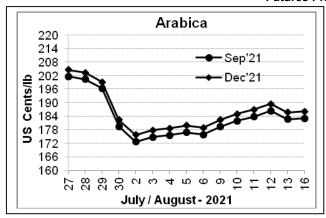
Futures Prices 16.08.2021								
ICE (New York)- Arabica	Price	LIFFE(London) - Robusta Price					
Month US cents / Ib		Rs/Kg	Month	US \$ / tonne and cents / lb in brackets				
Sep – 2021	183.20	299.52	Sep – 2021	1848	(83.82)	137.05		
Dec - 2021	186.25	304.51	Nov – 2021	1853	(84.05)	137.42		
Mar – 2022	189.00	309.00	Jan – 2022	1848	(83.82)	137.05		

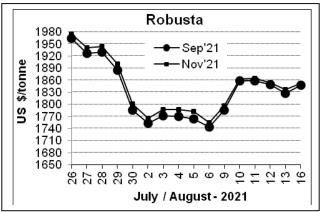
ICO Group Indicator price on 13.08.2021 and previous price in brackets

Other Mil	d Arabica	Robusta				
US Cents/Ib Rs/Kg		US Cents/lb	Rs/ K g			
217.75 (221.97)	356.30 (363.45)	92.61 (93.72)	151.53 (153.45)			



Futures Price Trend





Market Analysis

ICE Coffee prices on Monday settled higher on concern that a lack of rain in Brazil will curb coffee yields. ICE Sep Arabica coffee closed up 0.45 cents/lb or 0.25% at 183.20 cents/lb. Sep Robusta coffee closed up \$20 or 1.09 % at \$1,848 a tonne.

Differentiale	Ar. Plant. A	Ar.Chy.AB	Rob.Pmt.AB	Rob.Chy.AB	
Differentials:	NY +30 to +35	NY -30 to -35	LIFFE +250 to +300	LIFFE +100 to +125	

ICTA Auction Prices Rs/Kg as on 12.08.2021

Grade	MNEB	AA	PB	Α	AB	В	С	BBB
New Season 2020-2021								
Arabica Plantation		336.00	331.00	330.00		327.00	300.00	166.10
Arabica Cherry		250.00		248.00	226.36		176.16	139.60
	RKR	Α	PB	AA	AB	В	С	BBB
Robusta Parchment			145.00		150.00		136.00	132.00
Robusta Cherry		140.50	137.50	151.00	138.26		135.00	132.56

Raw Coffee Price (Karnataka) as on 16.08.2021 in Rs/50 Kg (New Crop)

Ar.Pmt	Ar.Chy	Rob.Pmt	Rob.Chy		
12400 - 12600	5600 - 5750	5650 - 5850	3325 - 3400		

	Export update: From 1 st January 2021 to 16 th August 2021 (in metric tonnes)								
	INDIAN COFFEE	Ar.Pmt	Ar.Chy	Rob.Pmt	Rob.Chy	Roasted seeds	R&G	Instant	Total
1	Provisional exports (Indian coffee)	31022	8528	18724	106446	35	153	15015	179922
2	Provisional exports corresponding period last year	25302	8982	21354	97256	27	138	7756	160815
3	Provisional re-exports	0	1	0	0	0	1	57397	57400
4	Provisional re-exports corresponding period last year	5	0	0	0	0	0	52426	52432
5	Total provisional exports (1+3)	31022	8529	18724	106446	35	154	72413	237322
6	Total provisional exports corresponding period last year (2+4)	25307	8982	21354	97256	27	138	60182	213247

Disclaimer: The Board neither guarantees the accuracy of the information nor accept any liability whatsoever for any direct or consequential loss arising from the use of this report